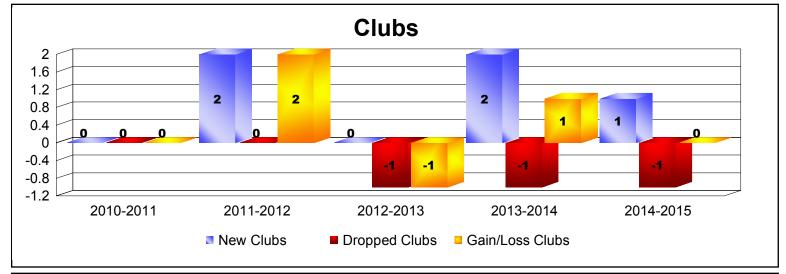
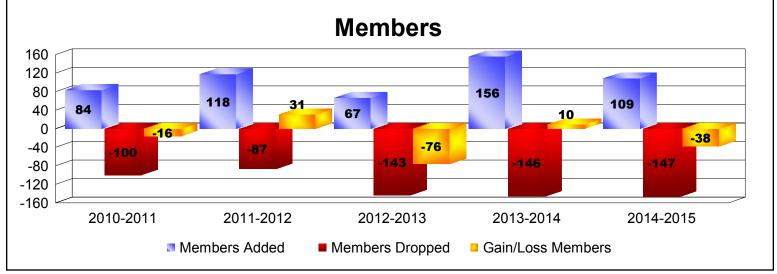
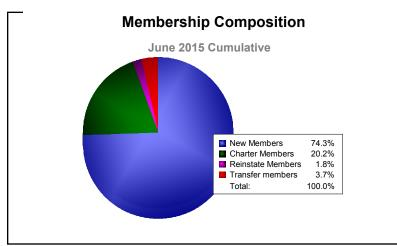
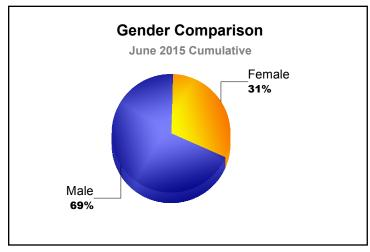
District 129 As of June 2015 Cumulative

Year	New Clubs	Dropped Clubs	Gain/ Loss Clubs	New Members	Charter Members	Reinstate Members	Transfer Members	Total Member Added	Total Members Dropped	Gain/ Loss Members
2010-2011	0	0	0	80	0	3	1	84	-100	-16
2011-2012	2	0	2	66	49	1	2	118	-87	31
2012-2013	0	-1	-1	65	1	0	1	67	-143	-76
2013-2014	2	-1	1	99	51	0	6	156	-146	10
2014-2015	1	-1	0	81	22	2	4	109	-147	-38
Average	1	-1	0	78	25	1	3	107	-125	-18









MBR0065 Page 1 of 1 7/23/2015 9:09:13AM